



PLANCHA®



www.plancha-eno.ca

COOKING THAT BRINGS EVERYONE TOGETHER

Out on the porch or on the balcony, in the yard or on the rooftop, no one can resist the charm of an outdoor dinner party. Chop, experiment, dare, flambé, master or improvise.

Pair prime rib, asparagus, and shrimp flambé with fried rice, any night of the week.

Take your Plancha[®] with you for a weekend getaway at the cottage and serve up the catch of the day.

Your Plancha® pleases all desires!

PLAYFUL COOKING

From pre-dinner drinks to dessert, and from lunch to late-night snack, the Plancha[®] Eno brings people together to savour delicious flavours in a playful atmosphere. Cook without harmful smoke so everyone can enjoy the fun!





ANY DAY OF THE YEAR

No matter what day of the week, cooking without dirtying the kitchen and savouring the moments we have with family and friends is priceless! Light just one or even multiple burners when grilling vegetables, searing a beautiful cut of meat or cooking up fresh fish.


Spice up your everyday meals and get everyone involved.





FOR ALL FOODS

The "cooking by contact" technique allows you to cook any type of dish from breakfast to dinner. Food never comes into direct contact with the open flame which seals in flavour and locks in nutrients. Easily switch from cooking fish, to grilling meat, or caramelizing fruits and vegetables. The unique enamel technology prevents any flavour transfer.



4-SEASON PLANCHA®

.

PRECISE COOKING

Set precise temperatures ranging from 300°F to 680°F to caramelize your food just how you like it. Use the knobs to adjust the flame strength until your Plancha® reaches the ideal temperature.



HEAT TO 680°F IN 7 MINUTES

Our burners work great yearround to easily heat your Plancha® Eno up to 680°F so you can sear and caramelize to perfection. It reaches the ideal temperature for first-class outdoor cooking in just a few minutes.



EASY MAINTENANCE

The ultra-smooth multi-layered enamel prevents food from sticking and protects the hotplate against scratches. Simply scrape the surface clean using a stainless-steel scouring ball when moving from one dish to another or for a really deep clean. The high moulded rim prevents messes and makes cooking and cleaning easier.

COOK SAFELY

The flame is completely covered by the griddle and the burners are all equipped with a thermocouple gas safety device.

EAT HEALTHY

No more fat with Plancha®!

Our multi-layered enamel is smooth, non-porous and naturally non-stick. Discover the real flavour of food by cooking on the Plancha[®] Eno without fat for a taste sensation.



SAVOUR A GOURMET BRUNCH AT HOME

Let's leave brunch to Plancha[®] Eno this weekend! Create delicious memories with family and friends! Use your Plancha[®] for cooking perfectly golden hash browns or delightfully crisp bacon. Don't forget the eggs! Fried, sunnyside up or scrambled? It's up to you. Go all out and try Eggs Benedict! Simply place a saucepan on the cast iron hotplate to whip up a quick hollandaise sauce. It's that easy. Serve up a 5-star brunch with ease using your Plancha[®]!

THE MAILLARD REACTION

Any chef will tell you that mastering the Maillard reaction will give your food that beautifully caramelized colour every time.

Our Plancha[®] keeps your food crispy on the outside and soft on the inside, enhancing the flavours and keeping everything juicy and tender. You will never worry about drying out or compromising the appeal of your food ever again.

Unlike trying to cook the perfect dish directly on an open flame, with Plancha[®] Eno, you can thoroughly master any cooking technique.



AN ENAMELLED CAST IRON GRIDDLE TO DISCOVER

LIFETIME WARRAN PLATE

A sturdy and durable plate

Enamelled cast iron is solid, so your plate will last your entire life. Eno offers a lifetime warranty for all plates.



SOLID AND DURABLE **CAST IRON**

Cast iron is the best material for holding heat, then releasing it slowly and evenly.

Plus, once the griddle is hot, these heatretaining properties allow you to lower the flame, so you'll use less gas.

IO'S ENAMEL EXPERTISE





FOOD CONTACT

All our griddles are certified for food contact, so they're completely safe for users, something professionals require.

Healthy cooking

Enamelled cast iron protects the flavour and nutritional value of food.

DURABLE AND REPAIRABLE BE ECO-FRIENDLY

All our products are durable, repairable and can be fully disassembled.



LEADING EXPERTISE

In 2011, ENO received the "Entreprise du Patrimoine Vivant" label for its enameling.



FRENCH MADE

Since 2011, all ENO planchas are now "Certified Made in France" which guarantees 100% French manufacturing.



Our Plancha® enamelled plate comes with a lifetime warranty that backs up its quality and durability.*

> *View warranty terms on plancha-eno.ca

CUSTOMER SERVICE

We take customer service seriously and people around the world have noticed. Our experts are always available to offer advice and support throughout the lifetime of your appliances.

plancha.a@eno.fr





Plancha[®] Bergerac Stainless



Features

Plate

- Cast iron plate 7 mm thick plate
- Multilayer enamel
- High anti-splash rims

Gas burners

- · Burners with dual flame technology
- 2 or 3 separate cooking areas
- Electronic ignition
- Thermocouple safety
- Propane gas
- Natural gas (conversion kit provided upon request)

Base

- Stainless 304 marine finish
- Double-walled
- Adjustable feet
- 2 stainless juice collector 1,2 L

Guarantees

Plate: for life Burners: 10 years Base and parts: 2 years



Plancha® BERGERAC 2400 Stainless

Cast iron plate 24" 2 gas burners



Base: stainless 304 marine finish 2 burners: 19 108 BTU Cooking area: L 22" x D 15" Cover #HPI60 and gas connection kit included



H 9,5" x L 24" x D 22" Weight: 57,30 lb

#531432014801

Plancha[®] BERGERAC 3000 Stainless

Cast iron plate 30" 3 gas burners



Base: stainless 304 marine finish 3 burners: 23 544 BTU Cooking area: L 29" x D 15" Cover #HPI80 and gas connection kit included

H 9,5" x L 30" x D 22" Weight: 68,4 lb **#531732014801**





COMBO Plancha® BERGERAC Stainless

Compatible Plancha® BERGERAC 2400 or 3000, stainless cart and cover

The Combo includes a completely functional cart made from marine finish stainless steel and black lacquered galvanized steel that is equipped with a built-in Plancha[®] BERGERAC 2400 or 3000 and comes with a matching cover.

COMBO Plancha® BERGERAC 2400

Cart: **#531283014801** + Plancha® BERGERAC 2400: **#531432014801** + Hood: **#CPB60** H 35,8" x L 64,6" x D 21,6" Weight: 104,3 lb

COMBO Plancha® BERGERAC 3000

Cart: **#531283014801** + Plancha® BERGERAC 3000: **#531732014801** + Hood: **#CPB75** H 35,8" x L 64,6" x D 21,6" Weight: 104,3 lb

Features

- Stainless 304 marine finish
- 2 doors
- 2 collapsible worktops
- 4 swivel wheels with brakes.
- Shelf

Combo cart - Guaranteed for 2 years



Stainless 304 marine finish

> Ultra-resistant

- > Noncorrosive
- > Sturdy
- > 4-season

OPTIONS -

PROTECTIVE HARD-SHELL COVERS

Use this practical cover to keep your Plancha[®] clean when not in use and your food warm after turning off the burners.



Hood Plancha[®] 2400 #CPB60

Hood Plancha® 3000 #CPB75

PROTECTIVE SOFT-SHELL COVERS

Protect your appliance during winter storage with covers made of water-, rot- and UV-resistant fabric.



Cover Plancha® 2400 #HPI60 Cover Plancha® 3000 #HPI80



Cover Combo #HCI135

Plancha[®] Bergerac Cargo grey



Plancha[®] BERGERAC 2400 Cargo grey

Cast iron plate 24" 2 gas burners



Base: Cargo grey steel 2 burners: 19 108 BTU Cooking area: L 22" x D 15" Cover #HPI60 and gas connection kit included



H 9,5" x L 24" x D 22" Weight: 57,30 lb **#531432704801**



Plate

Cast iron plate 7 mm thick plate

Features

- Multilayer enamel
- High anti-splash rims

Gas burners

- Burners with dual flame technology
- · 2 or 3 separate cooking areas
- Electronic ignition
- Thermocouple safety
- Propane gas
 - · Natural gas (conversion kit provided upon request)

Base

- · Galvanized steel, cargo grey powder coated
- Double-walled
- Adjustable feet
- 2 stainless juice collector 1,2 L

Guarantees

Plate: for life Burners: 10 years Base and parts: 2 years



Plancha[®] BERGERAC 3000 Cargo grey

Cast iron plate 30" 3 gas burners



Base: Cargo grey steel 3 burners: 23 544 BTU Cooking area: L 29" x D 15" Cover #HPI80 and gas connection kit included



H 9,5" x L 30" x D 22" Weight: 68,4 lb **#531732704801**



COMBO Plancha® BERGERAC Cargo grey

COMBO Plancha® BERGERAC 2400 et 3000

The Combo includes a completely functional cart made from Cargo grey lacquered galvanized steel that is equipped with a built-in Plancha[®] BERGERAC 2400 or 3000 and comes with a matching cover.

COMBO Plancha® BERGERAC 2400

Cargo grey

Cart: **#CAB6048** + Plancha® BERGERAC 2400: **#531432704801** + Cover: **#CPB60** H 39,7" x L 47,65" x D 22,45" Weight: 44,10 lb

COMBO Plancha[®] BERGERAC 3000 Cargo grey

Cart: **#CAB7548** + Plancha® BERGERAC 3000: **#531732704801** + Cover: **#CPB75** H 39,37" x L 53,54" x D 22,45" Weight: 48,50 lb

Features

- · Fixed worktop
- 4 all-terrain wheels with locks
- · Low inner shelf
- 2 bottle cover curtains
- 4-bottle storage

Guaranteed for 2 years



Cargo grey steel

- > UV Resistant
- > Noncorrosive
- > Sturdy
- > 3-Season

OPTIONS -

PROTECTIVE HARD-SHELL COVERS

Use this practical cover to keep your Plancha® clean when not in use and your food warm after turning off the burners.



Cover Plancha[®] 2400 #CPB60

Cover Plancha® 3000 #CPB75

PROTECTIVE SOFT-SHELL COVERS

Protect your appliance during winter storage with covers made of water-, rot- and UV-resistant fabric.



Cover Plancha[®] 2400 #HPI60

Cover Plancha[®] 3000 #HPI80



Cover Combo #HCl125

Wooden Carts



ÉMILE

Wooden cart



Structure: robinia wood Top: HPL noir

H 33,46" x L 53,54" x D 22,83" Weight: 55,13 lb

#DPN53

Features

ÉMILE

- Frame in oiled Robinia wood
- Black HPL non-ageing top
- 4 wheels including with 2 multidirectional brakes
- 2 sliding shelves
- 1 low shelf
- 2 bottle cover curtains
- Towel bar
- Bottle storage
- For Plancha® BERGERAC 2400 or 3000
- Guaranteed for 2 years

MOBILOT

- Frame in oiled Robinia wood
- Stainless 304 top
- 2 off road wheels
- 2 multidirectional wheels with brakes
- 2 sliding shelves
- 2 shelves
- 1 bottle cover curtains
- 1 large drawer in front
- Towel bar
- Bottle storage
- For Plancha® BERGERAC 2400 or 3000
- Guaranteed for 2 years

MOBILOT

Wooden cart



Structure: robinia wood **Top:** stainless 304

H 34,65" x L 60,24" x D 22,44" Weight: 87,98 lb **#CMV0900**



Steel Carts

FÉLIX

Stainless trolley



Structure: stainless 441 - marine finish Top/Cabinet/Low shelf: black galvanized steel

H 45,28" x L 47,24" x D 24,41" + Cabinet H 11,8" Weight: 72,77 lb Guaranteed for 2 years #MIP12085

FÉLIX Cargo grey trolley



Structure: cargo grey galvanized steel Cabinet/Low shelf: black galvanized steel

H 45,28" x L 47,24" x D 24,41" + Cabinet H 11.8" Weight: 72,77 lb Guaranteed for 2 years

#MAP12070

FÉLIX

Stainless side-table



Structure: stainless 441 - marine finish Door/Sides: black galvanized steel

H 33,46" x L 23,62" x D 23,62" Weight: 66,15 lb Guaranteed for 2 years #PMIP06185

FÉLIX Cargo grey side-table



Structure: cargo grey galvanized steel Door/Sides: black galvanized steel

H 33,46" x L 23,62" x D 23,62" Weight: 66.15 lb Guaranteed for 2 years #PMAP06070

Features

FÉLIX

- Stainless 441 marine finish or steel
- 4 wheels including 2 multi-directional brakes
- 1 low shelf
- High black cabinet (11,8")
- Bottle Storage
- For Plancha® BERGERAC 2400 or 3000
- · Guaranteed for 2 years





Closing kit

2 doors, back and sides in black lacquered galvanized steel, divider, shelf.

#KMAP12085

Trolley cover #HCI125 Side-table cover #HCI085



Modulo Outdoor kitchen

Modular kitchen



Modulo

Extend your home with the outdoor kitchen and cook on your Plancha[®] like a chef. It's easy to design your custom outdoor kitchen.

The modules are chosen separately and work together perfectly.



A CHOICE OF 2 COLORS to create ambiance

STAINLESS or cargo grey STEEL? Marine finish 441 stainless steel modules are best for wet areas and year-round use, and cargo grey steel best suits a timeless, modern kitchen.

Our kitchens are designed with 100% outdoor materials. The countertops are highly resistant and easy to maintain so they will look new for many years.



KITCHENS ADAPTED

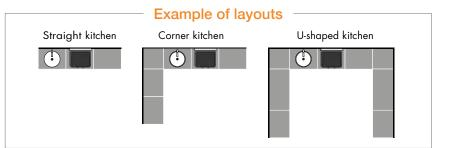
to every outdoor space

Modulo is a true outdoor kitchen that features storage, a sink, a countertop, and of course, a Plancha[®].



MODULAR ELEMENTS for any setup

Set up our modules against a wall or leave them freestanding. Configure them with one or more corners or in a straight line to fit any space. The countertop modules come in a range of widths for different layouts.



Modulo Outdoor kitchen

FUNCTIONAL MODULES

so everything is within reach





Made in France

The furniture is designed and manufactured in our workshops.

Plancha[®] Module For easy cooking

The top is lowered so that the Plancha[®] Eno is at the ideal height and aligns perfectly with the other modules.

Ideal for storing the propane tank.

• All stainless module, marine finish or steel



Worktop Modules

Cooking in a comfortable space

3 possible widths:

- 1-door standard module (optional shelf and drawer).
- Félix 2-door module, with a shelf.
- Félix cart module, with a shelf and a bar for hanging utensils.



Module with Sink

Ready to connect

Add running water to your outdoor kitchen with this module and stop going back and forth to the kitchen.

- Stainless sink
- Drain
- Stopper
- Mixer faucet ready to connect (garden hose)
- EU outlet to be adapted to NA inlets
- 1 door

CHOOS		2 YEARS WARRANTY	STAINLESS AND BLACK	CARGO GREY AND BLACK
SINK MODULE	Module to hold a Plancha [®] H 30,31" (+ cabinet 14,96") - L 31,50" - D 24,41" Weight: 81,6 lb		#PMOD8502	#PMOD7002
	Module with Sink Drain, stopper and mixer faucet included H 33,46" (+ cabinet 11,81") - L 31,50" - D 24,41" Weight: 94,8 lb EU outlet – to be adapted to NA inlets		#PMOD8503	#PMOD7003
	1 door Module H 33,46" (+ cabinet 11,81") - L 31,50" - D 24,41" Weight: 81,6 lb		#PMOD8501	#PMOD7001
v ↓	<mark>2 doors Module</mark> H 33,46" (+ cabinet 11,81") - L 47,24" - D 24,41" Weight: 130 lb		#MIP12085 Doors #KMAP12085	#MAP12070 Doors #KMAP12085
V	Trolley Module H 33,46" - L 23,62" - D 23,62" (Cabinet #MOD1285 option) Weight: 74,95 lb		#PMIP06185	#PMAP06070

CHOOSE THE EQUIPMENT



Shelf Black galvanized steel. 2 max perr module.

#MOD1610



Garbage Bag Holder Attach a 50-litre garbage bag to the inside of the door. #MOD1810



Drawer Black galvanized steel. Ball rails. 3 max per module.

#MOD1710



Protective Mat Protect the ground in front of the outdoor kitchen with this stain-resistant mat. #TC10058



Corner Stainless and galvanized steel. Create a corner between two modules. #MOD1585 Stainless #MOD1570 Cargo grey



Cover Protect your modules over the winter. #HCI065: 1 door module / Trolley #HCI125: 2 doors module



24" Backsplash

Black galvanized steel. Connect the backsplash to the side of a module. Compatible with the Felix cart.

#MOD1285



3 Accessories Kit Paper towel dispenser Hanging food pan Cookbook stand Stainless

#MOD1301

Accessories



THE ESSENTIALS



Cleaning Box Holder 2 steel wools Microfiber Plancha® Cleaner #KN5301



The Chef's Set Stainless steel gastronomic tray Spatula and wide stainless steel tong Bamboo cutting board

#KE5301

All our utensils are dishwasher safe





#PADBG53

QUICK, EASY MAINTENANCE

100% natural clay-based

300 g jar with sponge

(Made in France). #PMC300

cleaner

Holder

#SBI53

Dishwasher safe

3 stainless steel scouring pads

The steel wool holder is practical and protects you from burns when cleaning the griddle!



2 stainless steel scouring pads

Holder

Microfiber

#KN5301

Plancha® Cleaner

3 Stainless Steel Scouring Pads 3 stainless steel scouring pads

Dishwasher safe

#KBI3

19

Plancha® BERGERAC Stainless









Plancha[®] BERGERAC 2400 Stainless

Plancha® BERGERAC 3000 Stainless

COMBO Plancha® BERGERAC Stainless

Plancha® BERGERAC Cargo grey



Plancha[®] BERGERAC 2400

Cargo grey



Plancha® BERGERAC 3000

Cargo grey



COMBO Plancha® BERGERAC Cargo grey

Félix



Félix Trolley and Side-table Stainless and black



Félix Trolley and Side-table Cargo grey and black



Closing kit

Émile Mobilot

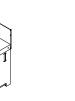




Modulo



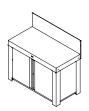
Module to hold a Plancha® Stainless and black Cargo grey and black



Module with Sink Stainless and black Cargo grey and black



Worktop Module 1-door Stainless and black Cargo grey and black



Worktop Module 2-door Stainless and black Cargo grey and black



Worktop Module Trolley Stainless and black Cargo grey and black